LI48480T040HA3098-TR

4 inch, 480×480, IPS screen with wide viewing angle, air bonding RTP


Disclaimer: The product design is subject to alternation and improvement without prior notice.

DWIN Technology 1 www.dwin-global.com



Table of Contents

1 General Feature	3
2 Mechanical Drawing	5
3 Input/Output Terminals	
4 Electrical Characteristics	7
4 Electrical Characteristics 5 Timing Characteristics	8
6 Optical Characteristics	12
7 Environmental Reliability Test	15
8 Packing Capacity & Dimension	
9 Appearance Inspection	
10 Precautions for Use of LCD Modules	20
11 Laminated Screen Introduction	21



1 General Feature


1.1 LCD Parameters

	Feature	Description	Unit
	Size	3.95	inch
	Resolution	480(H)*480(V)	pixels
Display Spec.	Pixel Configuration	RGB Vertical Stripe	(S)
	Pixel Pitch	0.1497(H)*0.1462(V)	mm
	Viewing Direction	ALL	J -
	Outside Dimension	76.4(W)*79.4(H)*2.8(D)	mm
	Active Area	71.86(W)*70.18(H)	mm
Mechanical Characteristics	Luminance	200	cd/m²
	LED Numbers	12 LEDS	-
	Pin Order	From left to right 50PIN_0.5mm	-
	Interface	RGB_24bit	-
Electrical	Color Depth	16.7M	colors
Characteristics	Driver Condition	3.0(Type)	V
	Driver IC	ST7701S	-
Temperature	Operating Temp.	-20~70	$^{\circ}$
Range	Storage Temp.	-30~80	$^{\circ}$

Note: Requirements on Environmental Protection: RoHS.

You can use dynamic screen saver wallpapers to avoid afterimages caused by fixed paper display for a long time.

DWIN Technology 3 www.dwin-global.com



1.2 Touch Parameters

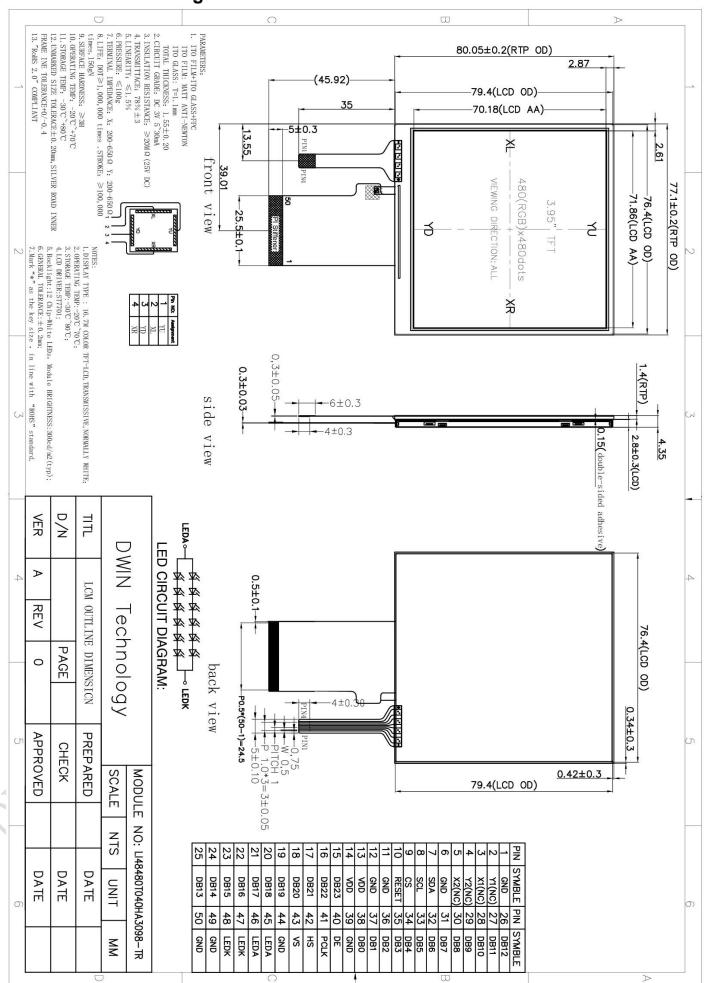
Feature	Description
Туре	RTP (Resistive touch panel)
Structure	ITO Film+ ITO Glass+ FPC
Outline Size(mm)	77.10(W)*80.05(H)*1.55(D)
Active Area(mm)	72.26(W)*70.58(H)
Life	Dot >1,000,000; Stroke >100,000
Surface Hardness	≥3H
Light Transmittance	78%±3%
Operating Temperature	-20~70℃
Storage Temperature	-30~80℃

Note: Requirements on Environmental Protection: RoHS

You can use dynamic screen saver wallpapers to avoid afterimages caused by fixed paper display for a long time

DWIN Technology 4 www.dwin-global.com

2 Mechanical Drawing





3 Input/Output Terminals

3.1 LCD Input/Output Terminals

Pin NO.	Symbol	Function	Remark
1	GND	Ground	
2	Y1(NC)	Not Connect	
3	X1(NC)	Not Connect	X
4	Y2(NC)	Not Connect	
5	X2(NC)	Not Connect	MO
6	GND	Ground	
7	SDA	Serial data input/output)
8	SCL	Serial clock input	
9	CS	Chip Select, Low enable	
10	RESET	Global reset signal pin	
11-12	GND	Ground	
13-14	VDD	Digital Power	
15-22	DB23-DB16	Data bus R7-R0	
23-30	DB15-DB8	Data bus G7-G0	
31-38	DB7-DB0	Data bus B7-B0	
39	GND	Ground	
40	DE	Data ENABLE signal	
41	PCLK	Dot clock signal	
42	HS	Line synchronizing signal	
43	VS ^	Frame synchronizing signal	
44	GND	Ground	
45-46	LEDA	Back light anode	
47-48	LEDK	Back light cathode	
49-50	GND	Ground	

3.2 TP Input/Output Terminals

Pin NO.	Logic	Remark
1	YU	
2	XL	
3	YD	
4	XR	

DWIN Technology 6 www.dwin-global.com

4 Electrical Characteristics

4.1 Driving TFT LCD Panel

Item	Symbol	Min.	Тур.	Max.	Unit	Remark
Analog Voltage	VCI	2.8	3.0	3.4	V	
TFT Gate on Voltage	VGH	-	15	-	V	X
TFT Gate off Voltage	VGL	-	-10	-	V	V6/1
TFT Common Voltage	VCOM	-	VSS	-	V	
Input Logic High Voltage	VIH	0.7VDD	-	VDD	V	
Input Logic Low Voltage	VIL	GND	-	0.3VDD	V	
Output Logic High Voltage	VOH	0.8VDD	-	VDD	V	
Output Logic Low Voltage	VOL	GND	- • (0.2VDD	V	

4.2 LED Backlight Specification

Item	Symbol	Min.	Тур.	Max.	Unit	Remark
Forward Current	IF		20	-	mA	
Forward Voltage	V _F	<u>.</u>	18	-	V	
Luminance	Lv	- C	200	-	cd/m²	
Power Consumption	PLED	-	360		mW	
Uniformity(with L/G)	Avg	75	80	-	%	
LED Life-Time	Hr	-	30000	-	Hour	

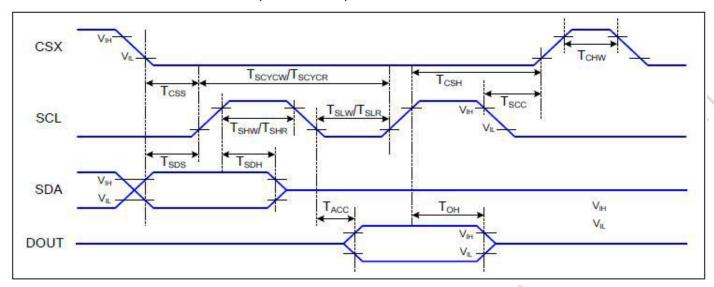
Note: 12 LEDs (6 LEDs Serial, 2 Ways Parallel)



DWIN Technology 7 www.dwin-global.com

5 Timing Characteristics

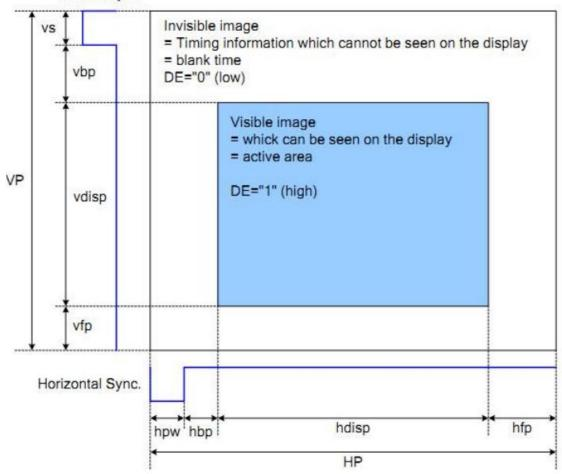
5.1 Serial Interface Characteristics (3-line serial):



Signal	Symbol	Parameter	Min	Max	Unit	Description
	T _{CSS}	Chip select setup time (write)	15		ns	
	T _{CSH}	Chip select hold time (write)	15		ns	
CSX	T _{CSS}	Chip select setup time (read)	60		ns	
	T _{SCC}	Chip select hold time (read)	60		ns	
	T _{CHW}	Chip select "H" pulse width	40		ns	
	T _{SCYCW}	Serial clock cycle (Write)	66		ns	
	T _{SHW}	SCL "H" pulse width (Write)	15		ns	
SCL	T _{SLW}	SCL "L" pulse width (Write)	15		ns	
SUL	T _{SCYCR}	Serial clock cycle (Read)	150		ns	
	T _{SHR}	SCL "H" pulse width (Read)	60		ns	
	T _{SLR}	SCL "L" pulse width (Read)	60		ns	
SDA	T _{SOS}	Data setup time	10		ns	
(DIN)	T _{SDH}	Data hold time	10		ns	

5.2 RGB Interface Definition

Vertical Sync.

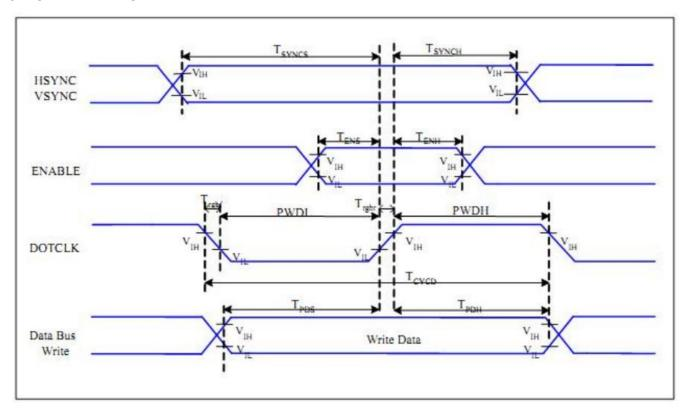


Parameter	Symbol	Min.	Тур.	Max.	Unit
Horizontal Sync. Width	hpw	2	-	255	Clock
Horizontal Sync. Back Porch	hbp	2		255	Clock
Horizontal Sync. Front Porch	hfp	2	-		Clock
Vertical Sync. Width	vs	2	-	254	Line
Vertical Sync. Back Porch	vbp	2	-	254	Line
Vertical Sync. Front Porch	vfp	2			Line

Pixel Clk	28.00	Mhz	
Horizontal Syn Width	20		Vertical Syn Width 8
Horizontal front porch	180		Vertical front porch 30
Horizontal back porch	180		Vertical back porch 30
Horizontal	480		Vertical 480
Frame rate	59.4	Hz	
Line Time	30.7	us	

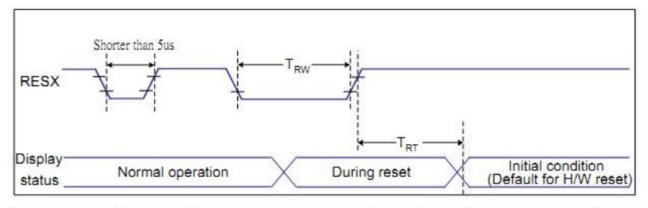
DWIN Technology 9 www.dwin-global.com

5.3 RGB Interface Characteristics



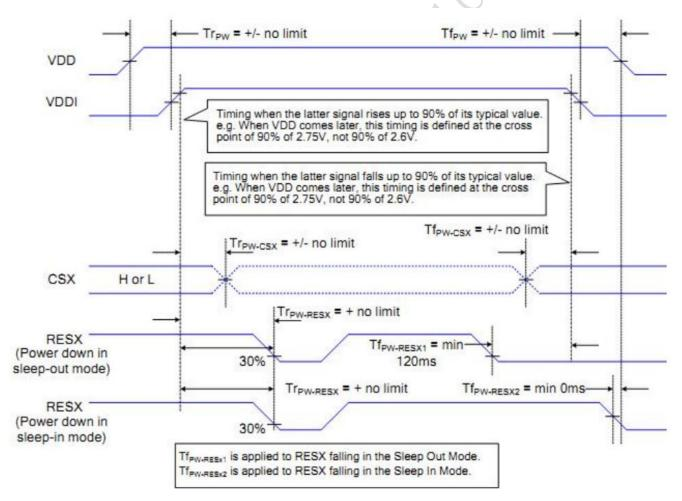
Signal	Symbol	Parameter	MIN	MAX	Unit	Description
HSYNC, VSYNC	Tsyncs	VSYNC, HSYNC Setup Time	5	-	ns	
ENABLE	T _{ENS}	Enable Setup Time	5	-	ns	
ENABLE	T _{ENH}	Enable Hold Time	5	-	ns	
PWDH PWDL	PWDH	DOTCLK High-level Pulse Width	15		ns	
	PWDL	DOTCLK Low-level Pulse Width	15	-	ns	
DOTCLK	Tcycb	DOTCLK Cycle Time	33	-	ns	
	Trghr, Trghf	DOTCLK Rise/Fall time	-	15	ns	
DB	T _{PDS}	PD Data Setup Time	5	. IT3	ns	
DB	Тррн	PD Data Hold Time	5	-	ns	


5.4 Reset Timing



Related Pins	Symbol	Parameter	MIN	MAX	Unit
	TRW	Reset pulse duration	10	-	us
RESX	TOT	Deset seems!	128	5 (Note 1, 5)	ms
TRT	Reset cancel		120(Note 1, 6, 7)	ms	

5.5 Power On/Off Sequence





6 Optical Characteristics

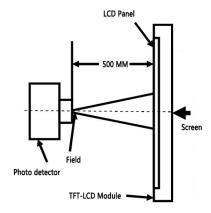
Item	Symbol	Condition	Min.	Тур.	Max.	Unit	Remark
Viewing Angle	Тор	- CR ≧ 10	-	80	-		
	Bottom		-	80	-		Newson
	Left		-	80	-	Deg.	Note 2,3
	Right		-	80	-	_^	
Contrast Ratio	CR		640	800	-	6	Note 3
Transmittance	Tr		-	4.2	-	%	
Response Time	Tr+Tf		-	25	35	ms	Note 3
	Wx		-	(0.302)	-		
	Wy		\hat{\chi}	(0.325)	-		
Color Chromaticity (CIE1931)	Rx		00	(0.624)	-		
	Ry		}	(0.329)	-		
	Gx	999	-	(0.288)	-		Note 1,5
	Gy		-	(0.522)	-		
	Вх		-	(0.136)	-		
	Ву		-	(0.137)	-		

Test conditions:

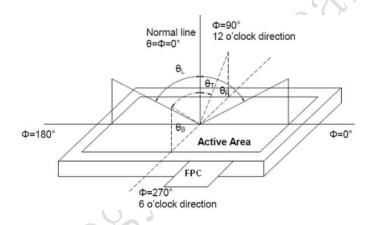
IF= 20 mA, and the ambient temperature is 25° C.

Note 1: Definition of optical measurement system.

The optical characteristics should be measured in dark room. After 5 minutes operation, the optical properties are measured at the center point of LCD.



Note 2: Definition of viewing angle range and measurement system. The viewing angle is measured at the center point of the LCD by BM-7A.



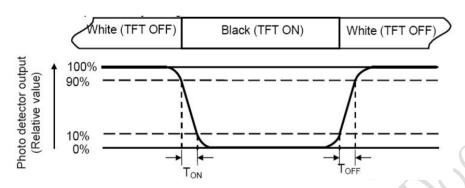
Note 3: Definition of color temperature.

When the radiation of the light source is exactly the same in the visible region and the absolute blackbody, the temperature of the blackbody is called the color temperature of the light source. Color temperature is an index to measure the degree of light source color (cold color, warm color). Warm color < 3300K, intermediate color $3300 \sim 5000$ K, cold color > 5000K.

DWIN Technology 13 www.dwin-global.com

Note 4: Definition of response time.

The response time is defined as the LCD optical switching time interval between "White" state and "Black" state. Time ON (TON) is the time between photo detector output intensity changed from 90% to 10%. And time off (TOFF) is the time between photo detector output intensity changed from 10% to 90%.



Note 5: Definition of color chromaticity (CIE1931). Color coordinates measured at center point of LCD.

Note 6: Definition of luminance. Measure the luminance of white state at center point.



7 Environmental Reliability Test

NO	Test Item	Condition	Remarks	
1	High Temperature Operation	Ta=+70℃,48hours	IEC60068-2-1:2007	
	riigii terriperature Operation	1a-170 C,40110013	GB2423.2-2008	
2	Low Temperature Operation	n Ta=-20℃,48hours	IEC60068-2-1:2007	
	Low Temperature Operation		GB2423.1-2008	
3 High	High Tomporature Storage	Ta=+80℃,48hours	IEC60068-2-1:2007	
	High Temperature Storage	1a-+00 C,40110u15	GB2423.2-2008	
4 1	Low Tomporature Storage	Ta=-30℃,48hours	IEC60068-2-1:2007	
	Low Temperature Storage		GB2423.1-2008	
5	Storage at High Temperature	To-140°C 000/ DII may 49haura	IEC60068-2-78 :2001	
5	and Humidity	Ta=+40℃,90% RH max,48hours	GB/T2423.3-2006	
			Start with cold	
			temperature,	
6 Therma	Thormal Shook (non appration)	-30°C/30min← →+80°C/30min,	End with high	
	Thermal Shock (non-operation)	Change time:5min,10cycles	temperature,	
		°, ()	IEC60068-2-14:1984,	
			GB 2423.22-2002	
7	ESD(non-operation)	C=150pF, R=330Ω,		
		5point/panel Air:±8KV,5times;	IEC61000-4-2:2001	
		Contact:±4KV,5times(Environment:15℃~35℃,	GB/T 17626.2-2006	
		30%~60%.86Kpa~106Kpa)		



8 Packing Capacity & Dimension

Dimension					
Dimension(mm)	77.1(W)*80.5(H)*4.35(D)				
Net Weight	-				
Packing Capacity					
Size	LCD Size and Resolution	Layer	Quantity (Pcs)		
220mm(L)x160mm(W)x47mm(H)	4 inch 480*480	1	1		
600mm(L)x450mm(W)x300mm(H)	4 inch 480*480	2	240		

Packing instruction:

The LCD+TP is placed in the grid, covered with a PE static bag and compactly assembled, the upper and the lower layers of the grid are protected by buffer spaces.

The LCD covered with a PE static bag and compactly assembled





placed in the grid





The upper and the lower layers of the grid are protected by buffer spaces





Packed



9 Appearance Inspection

9.1 General rules for inspection

- 9.1.1 Anti-static wearables (anti-static wristbands, gloves) must be worn during the inspection.
- 9.1.2 Do not use bare hands to touch the position of the device, golden fingers, and the surface of the screen to prevent the sweat from human hands from causing oxidation and affecting the appearance.
- 9.1.3 It is forbidden to stack products out of specification and handle them with care to avoid damage to components.
- 9.1.4 The repaired products need to be inspected to prevent rosin and tin slag from exceeding the specifications.
- 9.1.5 When technical documents and process documents have specific requirements for products, the technical documents and process documents shall be the main requirements.

9.2 Inspection conditions

9.2.1 The conditions of display function check

Angle: ±5°;

Inspection method: visual inspection. The inspection object is 30-40cm away from the light source, and the eye is 30-40cm away from the inspection object;

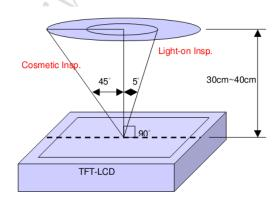
Illumination: 300-500Lux; Inspection time: 5-10S.

9.2.2 Visual inspection conditions

Angle: ±45°;

Inspection method: visual inspection. The inspection object is 30-40cm away from the light source, and the eye is 30-40cm away from the inspection object;

Illumination: 800-1500Lux; Inspection time: 5-10S.



9.3 Inspection standard

Туре	Test Items	Judgement Standard	Defect Category
Display	Dead pixels	No dead pixels	
	mura	From different angles, the brightness is required to be uniform. Under the 64-level grayscale or pure black interface, there should be no uneven display brightness within the viewing angle range of 45° through 6% ND FILTER. Y series (TV film) LCD screen does not have specific requirements, and the picture inspection does not affect the display as qualified. Black and white mottled	Slight defect
	Light leakage	Under the 64-level grayscale or pure black interface, there should be no obvious light leakage within the viewing angle range of 45° by visual inspection or through 6% ND FILTER. Y series (TV LCD screen) series can be without obvious visual defects.	Slight defect
	Linear foreign bodies	 1. W≤0.05, L≤2mm, negligible; 2. 0.05mm<w≤0.1mm, li="" l≤2mm,="" n≤3;<=""> 3. W>0.1mm, L>2mm, not allowed. </w≤0.1mm,>	Slight defect
	Bubble in OCA	1. D<0.20mm, negligible; 2. 0.20mm <d≤0.30mm, and,="" ds="" n≤4="">10mm; 3. 0.30mm<d≤0.35mm, and,="" ds="" n≤3="">10mm; 4. 0.35mm<d, (guarantee="" 0.2mm="" area:="" fault.="" outside="" td="" va)<="" within=""><td>Slight defect</td></d,></d≤0.35mm,></d≤0.30mm,>	Slight defect
Screen surface	Within the effective area	Spotted: 1. D≤0.2mm and it is not a piece, it is not counted; 2. 0.2mm <d≤0.5mm, 3.="" d="" n≤3;="">0.5mm, L>0.5mm, W>0.5mm are not allowed; (The spotted foreign objects shall not exceed the point-line gauge D=0.5, and the black dot coverage shall be checked, and the spotted foreign objects shall be judged within the range of D=0.5) Linear: 1. W≤0.05, L≤2mm, ignored; 2. 0.05<w≤0.1mm, 3.="" l≤2mm,="" n≤3;="" w="">0.1mm, L>2mm, not allowed.</w≤0.1mm,></d≤0.5mm,>	Slight defect
	Outside the effective area Foreign objects Scratches Air bubbles	Foreign objects are not checked, and bubbles are not allowed to D>1mm; Non-inductive scratches of no more than 0.1×8mm are allowed.	Slight defect

tileal partner for you	Professional, C	reditable, Successful Product S	pecification
	Crack	Not allowed.	Slight defect
	Notch	 Does not affect the appearance from the front; Does not affect the relevant alignment; X≤1mm, Y≤1mm, N≤2. 	Slight defect
	Glass side Foreign objects Dirty	 The foreign body on the side is not controlled; The paint pen marks on the side are not controlled; Side oily note printing is not allowed. 	Slight defect
	Cracks Goldfinger crease	Not allowed.	Heavy deficit
	Crease	Slight creases are not controlled; The crease is whitish and has lines, which is not allowed.	Heavy deficit
FPC -	Top wound, stab wound	No damage to the line, D≤0.2mm; Damage to the line is not allowed.	Heavy deficit
	Scratch	Slight scratches on the surface are not controlled; Damage to the line is not allowed.	Heavy deficit
	Goldfinger scratch	W≤0.05mm, no control; W>0.05mm, not allowed; Test probe tip marks are not controlled.	Heavy deficit
	Component	Under-soldering, over-soldering and false soldering are not allowed.	Heavy deficit

10 Precautions for Use of LCD Modules

10.1 Handling Precautions

- 10.1.1 The display panel is made of glass. Do not subject it to a mechanical shock by dropping it from a high place, etc.
- 10.1.2 If the display panel is damaged and the liquid crystal substance inside it leaks out, be sure not to get any in your mouth, if the substance comes into contact with your skin or clothes, promptly wash it off using soap and water.
- 10.1.3 Do not apply excessive force to the display surface or the adjoining areas since this may cause the color tone to vary.
- 10.1.4 The polarizer covering the display surface of the LCD module is soft and easily scratched. Handle this polarizer carefully.
- 10.1.5 If the display surface is contaminated, breathe on the surface and gently wipe it with a soft dry cloth. If still not completely clear, Can only use LCD dedicated cleaner, the following organic solvent can not be used:
 - Isopropyl alcohol
 - Ethyl alcohol
 - Ketone
 - Aromatic solvents
 - 10.1.6 Do not attempt to disassemble the LCD Module.
 - 10.1.7 If the logic circuit power is off, do not apply the input signals.
 - 10.1.8 To prevent destruction of the elements by static electricity, be careful to maintain an 10.1.9 optimum work environment.
 - 10.1.9.1 Be sure to ground the body when handling the LCD Modules.
 - 10.1.9.2 Tools required for assembly, such as soldering irons, must be properly ground.
- 10.1.9.3 To reduce the amount of static electricity generated, do not conduct assembly and other work under dry conditions.
- 10.1.9.4 The LCD Module is coated with a film to protect the display surface. Be care when peeling off this protective film since static electricity may be generated.
- 10.2 Storage precautions
- 10.2.1 When storing the LCD modules, avoid exposure to direct sunlight or to the light of fluorescent lamps.
- 10.2.2 The LCD modules should be stored under the storage temperature range. If the LCD modules will be stored for a long time, the recommend condition is:
- Temperature: 0°C ~ 40°C Relatively humidity: ≤80%.
- 10.2.3 The LCD modules should be stored in the room without acid, alkali and harmful gas. 10.3 Transportation Precautions
- 10.3.1 The LCD modules should be no falling and violent shocking during transportation, and also should avoid excessive press, water, damp and sunshine.

DWIN Technology 20 www.dwin-global.com

11 Laminated Screen Introduction

DWIN adopts original class A glass and the entire production is in the park from cleaning, cutting, bonding, and laminating of large glass to backlight assembly, quality inspection, and aging.

There are 12,000 square meters of clean workshop, with a monthly production capacity of about 2.5 million pieces. Each piece of LCD produced in the factory is for 30 days of aging.

11.1 Laminated screen classification

The laminated screen is mainly composed of cover glass, TP and LCD. The lamination methods can be either frame lamination or full lamination. The frame lamination process fixes TP with the four sides of LCD by 3M adhesive, which is one of the most common lamination methods. Full lamination is to seamlessly bond LCD and TP by optical adhesive. Compared to frame lamination, full lamination features by moisture-proof, dust-proof, high stability, high quality display, and can achieve the visible display under strong light.

11.2 ODM service

DWIN technology has built the Huan DWIN Science Park with a construction area of 250000 square meters (In addition, another 148000 square meters are under construction), integrating industrial chain of LCM, SMT, CTP, RTP, mold injection, and Sheet metal punching. DWIN can guarantee the production of LCM, CTP and RTP with first-class technology, highly automated and intelligent manufacturing equipment.

The production capacity of LCM lines is 2.5 million. The LCM lines support the production of LCM with high luminance(1200 nit), wide operating temperature(-40~85°C), anti-electromagnetic interference, sunlight readability and HDMI interface.

The production capacity of RTP lines is 5 hundred thousand. The RTP lines support the production of customized 4-wire RTP and 5-wire RTP, anti-UV material and AG material.

The production capacity of CTP lines is 1 million. The CTP lines support the production of customized CTP, including 1.3~21.5 inches (unconventional size), circular CTP, the shape, color and logo of cover plate, anti-UV, anti- fingerprint and AG material. They can also support the customization of various kinds of technologies, such as OCA lamination, ultrathin GFF, optical bonding, 2.5D and sunlight readability.

DWIN Technology 21 www.dwin-global.com





CTP lines

SMT lines





RTP lines

LCM lines





Final inspection lines

IQC lines





Laboratories

Record of Revision

Rev	Date	Description	Editor
00	2023-04-26	First Release	Chen
01	2023-06-02	Update Luminance	Chen

Please contact us if you have any questions about the use of this document or our products, or if you would like to know the latest information about our products:

Customer service tel: +86 400 018 9008

Customer service email: dwinhmi@dwin.com.cn

DWIN developer forum: https://forums.dwin-global.com/index.php/forums/

Thank you all for continuous support of DWIN, and your approval is the driving force of our progress!